

# Oat Variety Trial 2023

#### In a Nutshell:

• 16 oat varieties were screened at four Iowa State University research farms and four oat varieties were trialed by Neil Peterson on his commercial farm.

### **Key Findings:**

- Across varieties and sites, average oat yield was 130 bu/ac and average test weight was 36 lb/bu.
- Antigo was the only variety to score a test weight ≥ 38 lb/bu (food grade) at each
  location where it was trialed. Reins, Rushmore, Shelby 427 and Sumo also scored
  test weights ≥38 lb/bu at Kanawha.

#### **BACKGROUND**

In 2023, 200,000 acres of oats were planted in Iowa according to the USDA-National Agricultural Statistics Service; up from 130,000 acres in 2022 and 180,000 acres in 2021. The state average yield for the year was 80 bu/ac; the five-year average yield is 74.6 bu/ac [1]. Oat grain and straw yield and attributes like lodging propensity can vary by variety and growing conditions. This means that oat variety trials at sites across the state are important tools for farmers who grow oats. Since 2015, PFI has helped organize oat and other small grains variety trials at Iowa State research extension offices around the state, and four sites participated this year. A commercial farmer, Neil Peterson, also joined the variety trial this year and tested four oat varieties on his farm. At the beginning of the trial, Peterson reported that "I would like to figure out which oat varieties best fit my farm and my goals for growing oats. I also hope that the variety trial would give me some experience in conducting a more official trial and provide something of interest that I could show to visitors to our farm."

### **METHODS**

Variety trials were conducted at five locations in 2023: ISU Northern Research Farm in Kanawha; ISU Ag Engineering and Agronomy Farm in Boone; ISU Northeast

Research Farm in Nashua; ISU Southwest Research Farm in Greenfield; Neil Peterson's farm near Fonda in northwest Iowa. These variety trials build on previous trials conducted at Kanawha, Charles City, Boone, Nashua and Greenfield from 2015–2022 [2]-[9]. Information about each of the varieties trialed in 2023 can be found in **Table 1**.



2023
PFI Contact:

Stefan Gailans -(515) 232-5661 stefan.gailans@practicalfarmers.org

# Cooperators

ISU Northern Research Farm - Kanawha (Matt Schnabel)

ISU Ag Engineering and Agronomy Farm – Boone (Matt Schnabel)

ISU Northeast Research Farm – Nashua (Ken Pecinovsky)

ISU Southwest Research Farm – Greenfield (Matt Schnabel)

Neil Peterson - Fonda

## **Funding**

USDA-NIFA, Walton Family Foundation, Albert Lea Seed House, Green Cover, Welter Seed and Honey Co., SDSU Seed Foundation, UW Foundation Seeds, Zabel Seeds



Oats at Neil Peterson's farm near Fonda in northwest Iowa on July 7, 2023.

Oat management information is provided with the results from each location. No herbicides or insecticides were applied at any location during the oat growing season. Statistical significance is determined at 90% confidence level and means separations are reported using Tukey's least significant difference (LSD). Data were analyzed by location, and varieties are listed in alphabetical order at each location. Reported yields are corrected for 13% moisture. Rainfall and temperature data were accessed from the nearest weather station [10]

TABLE 1. Origin, PVP and disease ratings for oat varieties trialed in 2	ւ 2023.
---	---------

				_	DISEASE RATINGS <sup>c</sup>			
VARIETY	ORIGIN <sup>a</sup>	YEAR RELEASED	PVP <sup>b</sup>	MATURITY	CROWN RUST	STEM RUST	BYDV <sup>d</sup>	SMUT
Antigo	WI	2017	PVP	Early	MR	S	MR	MR
CS Camden	SW	2013	PVP	Medium	MS	S		MR
Deon	MN	2014	PVP	Late	MR	MS	MR	R
Esker 2020	WI	2020	PVP	Medium	MR	MR	MR	R
Goliath	SD	2013	PVP	Late	MS	R	MR	MR
Hayden	SD	2015	PVP	Med-Late	MS	MS	MR	R
Jerry	ND	1994	PVP	Medium	MS	MS	MS	MS
Mink	WI	2022	PVP	Late	MR	R	R	
MN Pearl	MN	2018	PVP	Late	MS		MS	R
Morton	ND	2001	PVP	Late	MS		MS	R
Natty	SD	2014	PVP	Early	MS/S		MR	R
Reins	IL	2016	PVP	Early	MR	MR	R	R
Rushmore	SD	2019	PVP	Medium	MR		MR	MR
Saddle	SD	2018	PVP	Early	MR	S	MR	
Shelby 427	SD	2011	PVP	Medium	MS	MS	MR	MR
SD Buffalo	SD	2022	PVP	Medium				
Sumo	SD	2017	PVP	Early	MR	R	MS	R
Warrior	SD	2019	PVP	Med-Late	R		MS	R

<sup>&</sup>lt;sup>a</sup> Origin: IL-University of Illinois; MN-University of Minnesota; ND-North Dakota State University; SD-South Dakota State University; SW-Lantmannen Seed, Sweden; WI-University of Wisconsin.

#### **RESULTS AND DISCUSSION**

Rainfall in 2023 was generally at or below 10-year averages at all sites during all months of the oat growing season. At the time of oat harvest, all sites were impacted by abnormally dry to severe drought according to the U.S. Drought Monitor [11].

Yields at Boone, Greenfield and Kanawha were generally higher in 2023 than the 4 or 8-year yield averages from these sites (Tables 2-5). Yields at Nashua were similar to the 8-year average for each variety. Across sites, four oat varieties were significantly higher yielding; Rushmore (142 bu/ac), SD Buffalo (142 bu/ac), Saddle (141 bu/ac) and Esker 2020 (140 bu/ac). At individual sites, these varieties tended to be among the highest yielding varieties, but this difference was not consistently

statistically significant. At Peterson's, SD Buffalo was higher yielding in both grain and straw than the other three trialed varieties, and Peterson reports that he will definitely start growing this variety instead of the Saddle oats he has grown in the past. He explains that he was very satisfied with the trial because "I knew there were different oat varieties and they have different strengths/weaknesses but it was really fun to see those differences in the field. I did the planting management system that I want to use and got to see which variety did best under that system. I learned a lot doing this."

Test weights at all sites were similar to averaged test weights from previous years at the ISU sites. The standard minimum test weight that many companies require for food grade oats is 38 lb/bu. One variety

(Antigo) made food-grade test weight at all four sites where it was trialed (Boone, Greenfield, Kanawha and Nashua). Four additional varieties at Kanawha made food-grade test weight, while none did at Peterson's farm. Four additional varieties at Kanawha and three at Greenfield made food-grade test weight, while none did at Peterson's farm.

PFI plans to continue oat variety trials in future years and ISU research farms. Peterson reports that there is more for him to learn about growing oats that extends beyond variety trials, and he is interested in conducting issues on those questions. "Some issues I had this year that I want to address are residue management from the previous crop, reducing herbicide carryover injury, and getting a better stand of red clover underseeding."

<sup>&</sup>lt;sup>b</sup> PVP = Plant Variety Protection. The PVP Act provides a certificate to the developer of a variety granting exclusive rights for reproducing and marketing the seed.

<sup>&</sup>lt;sup>c</sup> Disease Ratings: S = susceptible; MS = moderately susceptible; MR = moderately resistant; R = resistant.

<sup>&</sup>lt;sup>d</sup> Disease: BYDV = Barley Yellow Dwarf Virus.

#### ISU NORTHERN RESEARCH FARM, KANAWHA

Previous crop: Soybeans

Replications: 3

Harvested plot size:  $5 \text{ ft} \times 47 \text{ ft}$ 

Fertilizer applied: 60 lb/ac K as potash, 11 lb/

ac N as MAP and 52 lb/ac P as MAP on Oct. 24, 2022

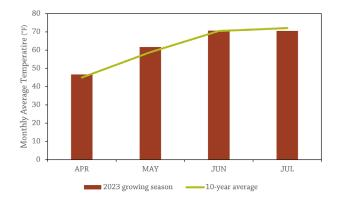
46 lb/ac N as urea on April

11, 2023

Planting date: Apr. 11, 2023

Row spacing: 7.5 in. Seeding rate: 4 bu/ac Seeding depth: 1 in.

Harvest date: July 27, 2023



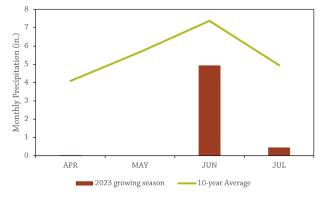


TABLE 2. 2023 Oat Variety Trial at Kanawha in north-central Iowa. Varieties with a test weight that meets food grade specification ( $\geq 38$  lb/bu) are highlighted.

	YIELD					
VARIETY	(bu/ac)	(% of site avg.)	9-yr avg. (bu/ac)	TEST WEIGHT (lb/bu)	PLANT HT at HARVEST (in.)	LODGING (%)
Antigo	139	88	98	39	33	5
Deon	156	98	105	36	35	3
Esker 2020	161	102	121	34	32	2
Goliath	153	97	97	36	42	25
Hayden	174	110	108	37	35	3
Jerry	144	91	88	37	31	0
Mink	160	101	160	37	28	0
MN-Pearl	181	114	127	36	36	3
Morton	154	97	115	34	39	0
Reins	165	104	106	38	28	0
Rushmore	188	118	146	38	38	2
Saddle	167	105	123	37	33	0
SD Buffalo	175	110	149	36	37	0
Shelby 427	146	92	97	38	35	0
Sumo	129	81	91	39	32	5
Warrior	148	93	121	34	32	0
Mean	159			37	34	3
LSD (90%) <sup>a</sup>	21			1	3	10

<sup>&</sup>lt;sup>a</sup> By response variable, if the difference between any two entries is greater than the least significant difference (LSD) the entries are considered statistically different with 90% confidence.

<sup>&</sup>lt;sup>b</sup> 9-yr. average yields are listed for varieties trialed at least twice in the past nine years at this location.

#### ISU AG ENGINEERING AND AGRONOMY FARM, BOONE

Previous crop: Soybeans

Replications: 3

Harvested plot size:  $5 \text{ ft} \times 49 \text{ ft}$ 

Fertilizer applied: 30 lb N/ac; 100 lb P/ac; 40

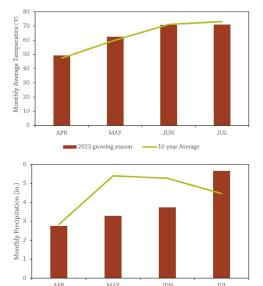
lb K/ac; 37 lb S/ac on Apr.

10, 2023

Planting date: Apr. 14, 2023

Row spacing: 7.5 in. Seeding rate: 4 bu/ac Seeding depth: 1 in.

Harvest date: July 26, 2023



2023 growing season

-10-year average

TABLE 3. 2023 Oat Variety Trial at Boone in central Iowa. Varieties with a test weight that meets food grade specification ( $\geq$ 38 lb/bu) are highlighted.

#### **YIELD**

VARIETY	(bu/ac)	(% of site avg.)	6-yr avg. (bu/ac)	TEST WEIGHT (lb/bu)	PLANT HT at HARVEST (in.)	LODGING (%)	
Antigo	168	98	98	38	34	77	
Deon	169	98	103	34	36	50	
Esker 2020	181	106	117	32	32	25	
Goliath	170	99	107	35	44	92	
Hayden	169	98	100	34	35	52	
Jerry	174	101	97	35	32	52	
Mink	169	98	169	37	28	3	
MN-Pearl	173	101	110	34	35	30	
Morton	158	92	110	32	40	18	
Reins	173	101	111	36	28	2	
Rushmore	187	109	132	36	37	53	
Saddle	189	110	114	35	33	8	
SD Buffalo	188	110	146	35	36	53	
Shelby 427	158	92	95	35	35	22	
Sumo	155	90	94	36	33	52	
Warrior	166	97	116	33	32	15	
Mean	172			35	34	38	
LSD (90%) <sup>a</sup>	14			1	2	29	

<sup>&</sup>lt;sup>a</sup> By response variable, if the difference between any two entries is greater than the least significant difference (LSD) the entries are considered statistically different with 90% confidence.

<sup>&</sup>lt;sup>b</sup> 6-yr. average yields are listed for varieties trialed at least twice in the past six years at this location..

#### ISU NORTHEAST RESEARCH FARM, NASHUA

Previous crop: Soybeans

Replications: 3

Harvested plot size: 8.125 ft x 127 ft

Fertilizer applied: 30 lb N/ac as urea on

April 3, 2023

Tillage: Field cultivator

to incorporate urea on

April 3, 2023

Planting date: Apr. 4, 2023 followed by

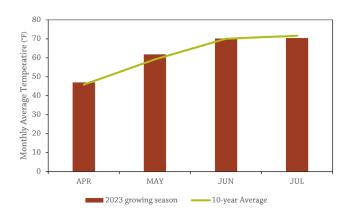
cultipacking

Row spacing: 7.5 in. Seeding rate: 4 bu/ac Seeding depth: 1.5 in.

Harvest date: July 17, 2023 (grain)

followed by July 18, 2023

(straw)



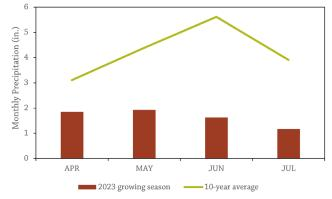


TABLE 4. 2023 Oat Variety Trial at Nashua in northeast Iowa.

Varieties with a test weight that meets food grade specification (≥38 lb/bu) are highlighted.

	YIELD			TEST	PLANT HT	_	STRAW
VARIETY	(bu/ac)	(% of site avg.)	9-yr avg. (bu/ac)	WEIGHT (lb/bu)	at HARVEST (in.)	LODGING (%)	YIELD (ton/ac)
Antigo	115	95	112	38	31	0	1.2
Deon	121	100	125	35	32	0	1.4
Esker 2020	133	110	135	33	32	0	1.2
Goliath	132	109	129	36	35	0	1.5
Hayden	130	107	129	36	31	0	1.5
Jerry	109	90	110	36	32	0	1.4
Mink	110	94	129	37	25	0	1.3
MN Pearl	114	91	110	35	30	0	1.3
Morton	125	103	117	33	33	0	1.7
Natty	130	107	127	36	35	2	1.2
Reins	125	103	122	37	26	0	1.3
Rushmore	121	100	134	37	32	0	1.5
SD Buffalo	115	94	128	34	27	0	1.5
Saddle	123	101	128	36	29	0	1.5
Shelby 427	120	99	117	37	32	0	1.6
Sumo	114	94	113	36	32	2	1.1
Warrior	123	102	124	35	29	0	1.4
Mean	121			36	31	0	1.4
LSD (90%) <sup>a</sup>	12			0.5	2	< 0.1	0.2

 $<sup>^{\</sup>rm a}$  By response variable, if the difference between any two entries is greater than the least significant difference (LSD) the entries are considered statistically different with 90% confidence.

<sup>&</sup>lt;sup>b</sup> 9-yr. average yields are listed for varieties trialed at least twice in the past nine years at this location.

#### ISU SOUTHWEST RESEARCH FARM, GREENFIELD

Previous crop: Soybeans

Replications: 3

Harvested plot size:  $8 \text{ ft} \times 50 \text{ ft}$ 

Fertilizer applied: 11 lb N/ac as MAP; 52

lb P/ac as MAP; 60 lb K/ac; 150 lb gypsum/ac on March 29, 2023

46 lb N/ac as Urea on April 3, 2023

Tillage: Field cultivator

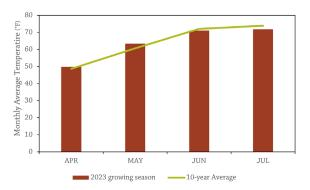
Planting date: Apr. 4, 2023

Row spacing: 7.5 in.

Seeding rate: 4 bu/ac

Seeding depth: 1.5 in.

Harvest date: July 21



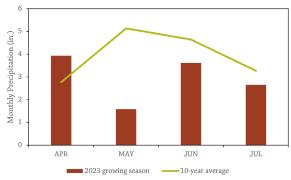


TABLE 5. 2023 Oat Variety Trial at Greenfield in southwest Iowa. Varieties with a test weight that meets food grade specification ( $\geq$ 38 lb/bu) are highlighted.

#### **YIELD TEST WEIGHT** 4-yr avg. **PLANT HT at VARIETY** (% of site avg.) (bu/ac) HARVEST (in.) LODGING (%) (bu/ac) (lb/bu) Antigo Deon Esker 2020 Goliath Hayden Jerry Mink MN-Pearl Morton Reins Rushmore Saddle SD Buffalo Shelby 427 Sumo Warrior Mean LSD (90%)a

<sup>&</sup>lt;sup>a</sup> By response variable, if the difference between any two entries is greater than the least significant difference (LSD) the entries are considered statistically different with 90% confidence.

<sup>&</sup>lt;sup>b</sup> 4-yr. average yields are listed for varieties trialed at least twice in the past four years at this location.

#### **NEIL PETERSON'S FARM, FONDA**

Previous crop: Soybeans

Replications: 4

Harvested plot size:  $5 \text{ ft} \times 50 \text{ ft}$ 

Fertilizer applied: 1.5 ton/ac cattle manure on Nov. 1,

2022

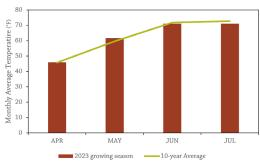
Tillage: None

Planting date: Apr. 3, 2023

Row spacing: 7.5 in. Seeding rate: 110 lb/ac Seeding depth: 1 in.

Harvest date: Swathed on July 20; Combined July 24;

Straw baled July 28, 2023.



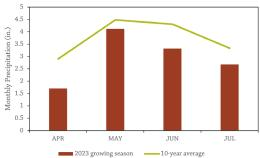


TABLE 6. 2023 Oat Variety Trial at Neil Peterson's in Fonda, Iowa. Varieties with a test weight that meets food grade specification ( $\geq 38$  lb/bu) are highlighted.

	YIELD (bu/ac)	TEST WEIGHT (lb/bu)	STRAW YIELD (bales/ac)
MN Pearl	130	36	53
Reins	132	37	50
Saddle	130	36	53
SD Buffalo	144	37	64
Mean	134	36	55
LSD (90%) <sup>a</sup>	5	1	4

 $<sup>^{\</sup>rm a}$  By response variable, if the difference between any two entries is greater than the least significant difference (LSD) the entries are considered statistically different with 90% confidence.

#### **FUNDING ACKNOWLEDGEMENT**

This work is supported by the Agriculture and Food Research Initiative, grant number F9000315202081 from the USDA National Institute of Food and Agriculture. Any opinions, findings, conclusions, or recommendations expressed in this publication are those of the author(s) and do not necessarily reflect the views of the U.S. Department of Agriculture.

We would also like to express our gratitude to Albert Lea Seed House, Green Cover, Welter Seed and Honey Co., Zabel Seeds, South Dakota State University Seed Foundation and University of Wisconsin Foundation Seeds for donating seed for these variety trials.

#### **REFERENCES**

- [1] US Department of Agriculture-National Agricultural Statistics Service, "Quick stats." https://quickstats.nass.usda.gov/ (accessed Jun. 29, 2023).
- [2] S. Gailans, S. Carlson, K. Pecinovsky, and B. Lang, "Oat Variety and Fungicide Trials," 2015. https://practicalfarmers.org/research/oat-variety-and-fungicide-trials/ (accessed Jun. 29, 2023).
- [3] S. Gailans, S. Carlson, M. Schnabel, K. Pecinovsky, B. Lang, and W. Johnson, "Oat Variety Trials 2016," 2016. https://practicalfarmers.org/research/oat-variety-trials-2016/ (accessed Jun. 29, 2023).
- [4] S. Gailans, S. Carlson, M. Schnabel, K. Pecinovsky, B. Lang, and W. Koehler, "Oat Variety and Fungicide Trials 2017," 2017. https://practicalfarmers.org/research/oat-variety-and-fungicide-trials-2017/ (accessed Jun. 29, 2023).
- [5] S. Gailans, S. Carlson, M. Schnabel, K. Pecinovsky, and W. Johnson, "Oat Variety Trial 2018," 2018. https://practicalfarmers.org/research/oat-variety-trial-2018/ (accessed Jun. 29, 2023).
- [6] S. Gailans, S. Carlson, M. Schnabel, K. Pecinovsky, and W. Koehler, "Oat Variety Trial 2019," 2019. https://practicalfarmers.org/research/oat-variety-trial-2019/ (accessed Jun. 29, 2023).
- [7] S. Gailans et al., "Oat Variety Trial 2020," 2020. https://practicalfarmers.org/research/oat-variety-trial-2020/ (accessed Jun. 29, 2023).
- [8] S. Gailans and L. English, "Oat Variety Trial 2021," 2021. https://practicalfarmers.org/research/oat-variety-trial-2021/ (accessed Jun. 29, 2023).
- [9] S. Gailans, "Oat Variety Trial 2022," Practical Farmers of Iowa, 2022. https://practicalfarmers.org/research/oat-variety-trial-2022/ (accessed Jun. 29, 2023).
- [10] Iowa Environmental Mesonet, "Climodat Reports," 2023. http://mesonet.agron.iastate.edu/climodat/ (accessed Jun. 12, 2023).
- [11] National Drought Mitigation Center (NDMC), U.S. Department of Agriculture (USDA), and National Oceanic and Atmospheric Administration (NOAA), "U.S. Drought Monitor." https://droughtmonitor.unl.edu/maps/maparchive.aspx, Jul. 08, 2023.



#### PFI COOPERATORS' PROGRAM

PFI's Cooperators' Program helps farmers find practical answers and make informed decisions through on-farm research projects.

The Cooperators' Program began in 1987 with farmers looking to save money through more judicious use of inputs.

If you are interested in conducting an on-farm trial contact Stefan Gailans @ 515-232-5661 or stefan.gailans@practicalfarmers.org.